Welcome to the Get Suffolk Reading Nature Quest!

-

You can use this booklet to explore any park or green space - it's up to you! Go on a scavenger hunt, solve puzzles and look at the nature all around you!

Visit local green spaces to complete your quest in:


Lowestoft Stowmarket Haverhill

BEFORE YOU BEGIN

You might want to pack...

- A pencil
- A phone or camera to take some photos
- Something to collect your natural objects in, like a bag or a box
- Picnic snacks to enjoy at the end of your nature quest

Can you find all of these things on your nature trail? Tick them off as you find them.



TERRIFIC TREES

Can you find the tallest tree? How old do you think it is?

You can count the tree rings to find out how old it is! Trees have growth rings inside their trunk. If you count each ring – that is how many years it has been alive for!

Trees can live for thousands of years.



What about the youngest tree? When do you think it was planted?

Brazil has the most species of tree in their country. They have **5,776** tree species there! How many different species of tree can you see right now? You can tell trees apart by looking at their height and inspecting the shape and colour of their leaves.

Did you know? Trees in forests communicate with each other through an underground fungal network called mycelium.

Mindful moment

Stop and rest under a tree and close your eyes for a minute. Listen carefully. What can you hear?



Write down some words to describe the sounds, for example, 'buzzing bees' or 'rustling leaves'.

Did you know?

Being around trees is really good for you. It can help us feel calm, relaxed and happier. Which word describes how you feel when you are in nature?

Breathe like a tree

Imagine yourself as a big, tall tree and root your feet firmly into the ground. Raise your hands and imagine the wind is gently swaying your branches. Take a deep breath in and stretch on your tip toes towards the sun. Breathe in slowly and deeply three times to feel relaxed.

Wild Words

Write a nature-themed acrostic poem about your Nature Quest adventure. An acrostic poem is a poem where the first letter of each line spells out the word the poem is about, like this example about a leaf:

Now write your own Light makes the leaves strong acrostic poem on the next page using the E very leaf has a stem word NATURE. A mazing shapes and sizes F ind them on the ground in Autumn N A Т U R Ε

Take a picture of your poem and email it to **getsuffolkreading@literacytrust.org.uk** to be in with the chance of winning a prize!

MINIBEASTS



Please remember that you are very big and scary to our Minibeast friends, so be kind and gentle with them and don't take them away from their home. Insects play a very important role in looking after the natural environment by eating pests, pollinating plants and attracting other wildlife like birds.

Did you know? There are about 25,000 different types of minibeasts living in the UK? How many can you find?




Make some art!

Find a flat, open space. Use natural objects to create a picture of something you have seen today. It could be an animal, tree or flower, or maybe a minibeast. You can use items you've collected along your trail such as leaves, twigs and petals or stonesanything you like!

Use some of the natural objects you have found to make a minibeast hotel and help give them a safe place to shelter.

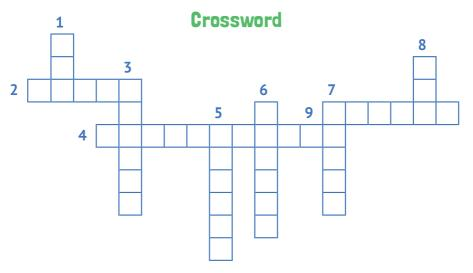
- 1. Find a sheltered, undisturbed spot
- 2. Pile up some twigs
- **3.** Fill the gaps between the twigs with leaves and smaller twigs



AMAZING ANIMALS

You can find thousands of species of animals and birds in parks and woodlands. Unscramble the letters and draw a line to match the animals with the correct picture. **Did you know?** Squirrels can jump up to three metres between trees! How far can you jump?





Across

- 2. A slimy, slow moving creature that carries its home on its back
- 4. An insect with lots of legs and a long body
- 9. An outdoor space, attached to a home

Down

- 1. A bright, yellow, sphere in the sky
- 3. Usually green, they grow on trees and plants
- 5. A big, grey bird you might spot them in the park or in the town centre
- **6.** The pretty, colourful part of a plant you tend to see them in spring and summer
- 7. Green blades found on the ground
- 8. Yellow, black, small and buzzy

Bonus Activity

Story Stones

- Collect some stones on your nature quest (flat and smooth ones are best).
- Paint your stones a light colour and leave them to dry.
- Draw or paint a picture on each of your stones- you could choose animals, people, places or magical creatures- anything you like!
- Once they are ready, use your picture stones as prompts to tell a story. You could even do it as a mystery story. Turn all the stones upside down so you can't see the pictures, then turn them over one by one and see where the story takes you!

Answers

Amazing Animals:

Dragonfly ** Bullfinch / Squirrel * Butterfly ** Swan / Kingfisher /

Crossword:

- Sun
 Snail
 Leaves
 Caterpillar
- 5. Pigeon
- 6. Flowers
- 7. Grass
- 8. Bee
- 9. Garden

Congratulations!

You have completed the Get Suffolk Reading Nature Quest! For more fun ideas and activities to do this summer, please visit:

f GetSuffolkReading

Storing







Illustrations © Chloe Breeze, 2021 Design by Jacob Hawkins

The National Literacy Trust is a registered charity no. 1116260 (England and Wales) and SC042944 (Scotland).